

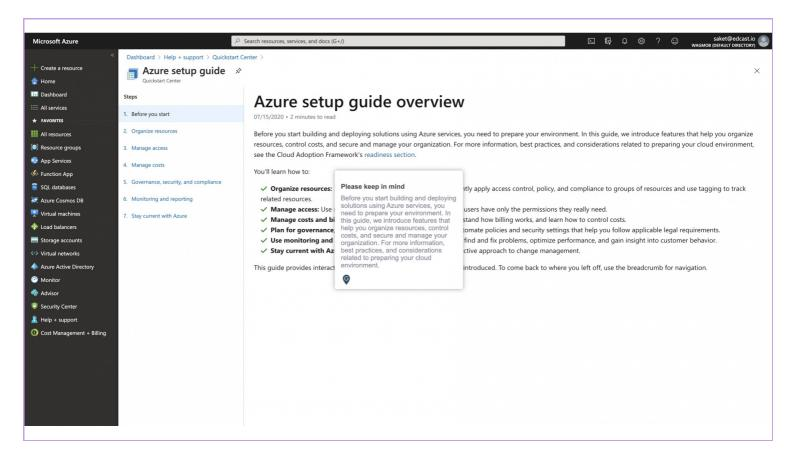
Azure Setup Guide - Before you Start

myguide.org

Step: 01

Please keep in mind

Before you start building and deploying solutions using Azure services, you need to prepare your environment. In this guide, we introduce features that help you organize resources, control costs, and secure and manage your organization. For more information, best practices, and considerations related to preparing your cloud environment.







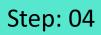
Microsoft Azure	P Search resources, services, and docs (G+/)
Home > Quickstart Center > Azure setup gui	
Azure setup guide	*
Steps	04/09/2019 • 2 minutes to read
1. Before you start	Before you start
. Organize resources	Before you start building and deploying solutions using Azure services, you need to prepare your environment. In this guide, we introduce features that help you organize resources, control costs, and
. Manage access	secure and manage your organization. For more information, best practices, and considerations related to preparing your cloud environment, see the <u>Cloud Adoption Framework's readiness section</u> .
. Manage costs	You'll learn how to:
Governance, security, and compliance	✓ Organize resources: Set up a management hierarchy to consistently apply access control, policy, and compliance to groups of resources and use tagging to track related resources.
Monitoring and reporting	 Manage access: Use role-based access control to make sure that users have only the permissions they really need. Manage costs and billing: Identify your subscription type, understand how billing works, and learn how to control costs.
	Plan for governance, security, and compliance: Enforce and automate policies and security settings that help you follow applicable legal requirements.
Stay current with Azure	 Use monitoring and reporting: Get visibility across resources to find and fix problems, optimize performance, and gain insight into customer behavior. Stay current with Azure: Track product updates to enable a proactive approach to change management.
	This guide provides interactive steps that let you try features as they're introduced. To come back to where you left off, use the breadcrumb for navigation.





Iome > Quickstart Center > Azure setup	
Azure setup guide	*
eps	04/09/2019 • 2 minutes to read
Before you start	Before you start
Organize resources Manage access Manage costs Governance, security, and compliance Monitoring and reporting Stay current with Azure	Before you start building our digaloying solutions using Azure services, you need to prepare your environment. In this guide, we introduce features that help you organize resources, control costs, and considerations related to preparing your cloud environment, see the <u>Cloud Adoption Framework's readiness section</u> . Journal on the image access: Use role-based access control to make sure that users have only the permissions they realing to the section of the

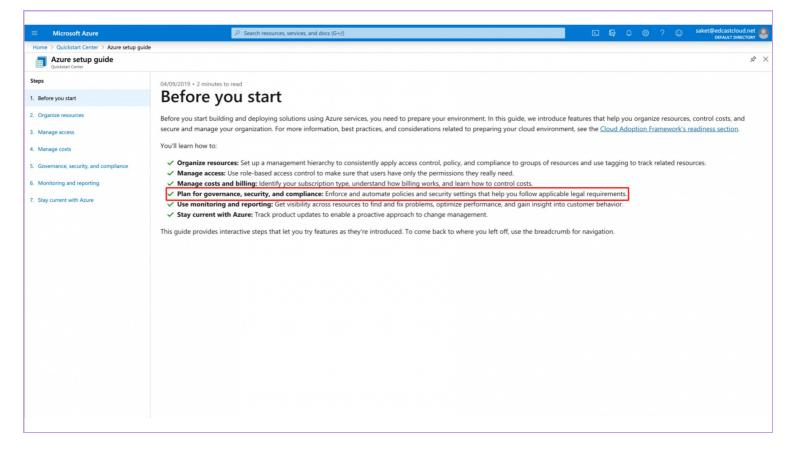




Microsoft Azure	> Search resources, services, and docs (G+/) > Search resources, services, and docs (G+/) > Search resources, services, and docs (G+/)
Home > Quickstart Center > Azure setup	uide
Azure setup guide	\$
Steps	04/09/2019 • 2 minutes to read
. Before you start	Before you start
 Organize resources Manage access Manage costs Governance, security, and compliance Monitoring and reporting Stay current with Azure 	 Before you start building and deploying solutions using Azure services, you need to prepare your environment. In this guide, we introduce features that help you organize resources, control costs, and scure and manage your organization. For more information, best practices, and considerations related to preparing your cloud environment, see the <u>Cloud Adoption Framework's readiness section</u>. Vorll learn how to: • Organize resources: Set up a management hierarchy to consistently apply access control, policy, and compliance to groups of resources and use tagging to track related resources. • Manage costs and Billing: Identity your subscription type, understand how billing work, and learn how to control costs. • Mana for governance, security, and compliance: Enforce and automate policies and security settings that help you follow applicable legal requirements. • Jan for governance, security, and compliance: Enforce and automate policies and security settings that help you follow applicable legal requirements. • Jan for governance, security, and compliance to groups of resource and under policies and security settings that help you follow applicable legal requirements. • Jan for governance, security, and compliance to enable a proactive approach to change management. • Jan for governance, security apply access to find and fits problems, optimize performance, and gain insight into customer behavior. • Jar urrent with Azure: Track product updates to enable a proactive approach to change management.











Science of Participation Science of Part	Microsoft Azure	P Search resources, services, and docs (G+/)
Image access Out/Op/2019 - 2 minutes to read Defore you start Defore you start building and deploying solutions using Azure services, you need to prepare your environment. In this guide, we introduce features that help you organize resources, control costs, and secure and manage your organization. For more information, best practices, and considerations related to preparing your cloud environment, see the <u>Cloud Adoption Framework's readiness section</u> . Manage access You'll learn how to: Covernance, security, and compliance - Organize resources. Set up a management hierarchy to consistently apply access control policy, and compliance to groups of resources and use tagging to track related resources. Manage access - Manage access (Use role-based access control to make sure that users have only the permissions they really need. Monitoring and reporting - Manage costs and billing: identify your subscription type, understand how billing works, and learn how to contol costs. - Manage costs and billing: identify your subscription type, understand how billing works, and learn how to contol costs. - Manage costs and billing: identify your subscription type, understand how billing works, and learn how to contol costs. - Manage costs and billing: identify your subscription type, understand how billing works, and learn how to contol costs. - Manage costs and billing: identify your subscription type, understand how billing works, and learn how to contol costs. - Manage costs and billing: identify your subscription type, understand how billing works, and learn how to contol costs. - Manage costs and billing: identify your sub	Home > Quickstart Center > Azure setup	guide
Before you start Before you start Organize resources Before you start building and deploying solutions using Azure services, you need to prepare your environment. In this guide, we introduce features that help you organize resources, control costs, and secure and manage your organization. For more information, best practices, and considerations related to preparing your cloud environment, see the <u>Cloud Adoption Framework's readiness section</u> . Manage costs You'll learn how to: Governance, security, and compliance Organize resources. Set up a management hierarchy to consistently apply access control, policy, and compliance to groups of resources and use tagging to track related resources. Manage costs Montoring and reporting Stay current with Azure Use monitoring and reporting: Get visibility across resources to find and fix problems, optimize performance, and gain insight into customer behavior. Stay current with Azure Stay current with Azure	Azure setup guide	
Organize resources Before you start building and deploying solutions using Azure services, you need to prepare your environment. In this guide, we introduce features that help you organize resources, control costs, and secure and manage your organization. For more information, best practices, and considerations related to preparing your cloud environment, see the <u>Cloud Adoption Framework's readiness section</u> . Manage access You'll learn how to: Governance, security, and compliance Organize resources: Set up a management hierarchy to consistently apply access control, policy, and compliance to groups of resources and use tagging to track related resources. Manage costs and billing: Identify your subscription type, understand how billing works, and learn how to control costs. Plan for governance, security, and compliance: Enforce and automate policies and security settings that help you follow applicable legal requirements. Use monitoring and reporting: Get visibility across resources to find and fix problems, optimize performance, and gain insight into customer behavior. Stay current with Azure Stay current with Azure 	iteps	04/09/2019 • 2 minutes to read
Before you start building and deploying solutions using Azure services, you need to prepare your environment. In this guide, we introduce restures that help you organize resources, control costs, and secure and manage your organization. For more information, best practices, and considerations related to prepare your cloud environment, see the <u>Cloud Adoption Framework's readiness section</u> . Manage costs You'll learn how to: Governance, security, and compliance Manage costs of Manage access: Use role-based access control to make sure that users have only the permissions they really need. Manage costs and billing: Identify your subscription type, understand how billing works, and learn how to control costs. Plan for governance, security, and compliance: Enforce and automate policies and security settings that help you follow applicable legal requirements. Vise monitoring and reporting: Get visibility across resources to find and fix problems, optimize performance, and gain insight into customer behavior. 	. Before you start	Before you start
Governance, security, and compliance Organize resources: Set up a management hierarchy to consistently apply access control, policy, and compliance to groups of resources and use tagging to track related resources. Manage costs and billing: Identify your subscription type, understand how billing works, and learn how to control costs. Plan for governance, security, and compliance: Enforce and automate policies and security settings that help you follow applicable legal requirements. Use monitoring and reporting: Get visibility across resources to find and fix problems, optimize performance, and gain insight into customer behavior. Stay current with Azure: Track product updates to enable a proactive approach to change management. 		secure and manage your organization. For more information, best practices, and considerations related to preparing your cloud environment, see the <u>Cloud Adoption Framework's readiness section</u> .
 Use monitoring and reporting: Get visibility across resources to find and fix problems, optimize performance, and gain insight into customer behavior. Stay current with Azure: Track product updates to enable a proactive approach to change management. 	Governance, security, and compliance Monitoring and reporting	 Organize resources: Set up a management hierarchy to consistently apply access control, policy, and compliance to groups of resources and use tagging to track related resources. Manage access: Use role-based access control to make sure that users have only the permissions they really need. Manage costs and billing: Identify your subscription type, understand how billing works, and learn how to control costs. Plan for governance, security, and compliance: Enforce and automate policies and security settings that help you follow applicable legal requirements.





Home > Quickstart Center > Azure setup	guide
Azure setup guide	
iteps	04/09/2019 • 2 minutes to read
. Before you start	Before you start
 Organize resources Manage access Manage costs Governance, security, and compliance Monitoring and reporting Stay current with Azure 	Before you start building and deploying solutions using Azure services, you need to prepare your environment. In this guide, we introduce features that help you organize resources, control costs, and scure and manage your organization. For more information, best practices, and considerations related to preparing your cloud environment, see the <u>Cloud Adoption Framework's readiness section</u> . Juli Juli Juli Juli Juli Juli Juli Juli



Thank You!

myguide.org

